## Calibration of a Bio-Kinetic Model to Simulate Microalgae Growth

A. Solimeno<sup>1</sup>, J.Garcia<sup>2</sup>

<sup>1</sup>Group of Environmental Engineering and Microbiology, Department of Hydraulic, Maritime and Environmental Engineering, Universitat Politècnica de Catalunya, Barcelona, Spain 2

## Abstract

Mathematical models for wastewater treatment ponds and photobioreactors are increasing in popularity for design of new systems and for improving understanding of the complex biokinetic processes occurring inside. However, models in these systems are still not a common practice because the complex bioprocesses and hydrodynamics make them very difficult to translate into accurate mathematic description.

The aim of present work is to present and calibrate a new mechanistic model that includes physical and biokinetic processes to reproduce the algae growth in photobioreactor or ponds during long-term scenarios. The model implements the microalgae processes mainly based on River Water Quality Model 1 (RWQM1) (Reichert et al., 2011) into COMSOL Multiphysics®. The main innovation of the model is that it takes into account dissolved carbon as a limiting factor for the growth of microalgae. Furthermore the model considers the growth of microalgae as a function of light intensity and temperature, and as well other nutrients such as nitrogen. The model was calibrated thought a case study based on the cultivation of few microalgae species in a tertiary treated municipal wastewater (Min-kYu Ji et al., 2013). The microalgal cells were cultivated in a shaker incubator at 150 rpm and a 27 °C under fluorescent light illumination (alternate light/dark periods of 16h/8h) at an intensity of 45-50 µmol photon m-2s-1 for 7 days.

Many parameters present in this model can be obtained from the existing River Water Quality Model (Reichert et al., 2001). Other parameters such as the  $\mu$ ALG (maximum growth rate of microalgae) and the parameters of liquid-gas transfer in the atmosphere were calibrated by comparing simulated and experimental dates curves (Fig.1).

Results indicate that the model was able to accurately reproduce the microalgae growth in the experiment. The concentration of TN and TC were decreased within 4 days of cultivation, which was caused by increase of biomass of microalgae.

Furthermore the growth of algae under different light/dark cycles and PDF in the model was fitted. The model is able to represent the complex system of photosynthetic growth with simultaneous photoinhibition and photolimitation.

The next step will be to reproduce the hydraulic and hydrodynamic behaviour in a wastewater pond. Another important objective will be to complete the model with implementation of the processes of bacteria.

## Reference

Bordel, S., Guieyesse, B., Munoz, R., 2009. Mechanistic model for the reclamation of industrial wastewaters using algal-bacterial photobioreactors. Environmental Scientist Technology 43, 3200-3207.

Chisti, Y., 2007. Biodiesel from microalgae. Biotechnology advances 25(3), 294–306.

García, J., Hernández-Mariné, M., Mujeriego, R., 1998. Tratamiento de aguas residuales urbanas mediante lacunas de alta carga: evaluación experimental. Tratamiento de Aguas Residuales Urbanas 5, 35–50.

Henze, M., Gujer, W., Mino, T., van Loosdrecht, M., 2000. Activated sludge models ASM1, ASM2, ASM2d and ASM3. IWA Scientific and Technical Report No. 9, IWA Publishing, London, UK.

Kurano, N., Miyachi, S., 2005. Selection of microalgal growth model for describing specific growth rate-light response using extended information criterion. Journal of Bioscience and Bioengineering 100(4), 403–408.

Langergraber, G., Rousseau, D., García, J., Mena, J., 2009. CWM1: a general model to describe biokinetic processes in subsurface flow constructed wetlands. Water science and technology: a journal of the International Association on Water Pollution Research 59(9), 1687–97.

Merchuk, J., Garcia-Camacho, F., Molina-Grima, E., 2007. Photobioreactor design and fluid dynamics. Chemical and Biochemical Engineering 21(4), 345–355.

Ji, M., Abou-Shanab, R., Kim, S., Salama, E., Lee, S., Kabra, A., Lee, Y., Hong, S., Jeon, B., 2013. Cultivation of microalgae species in tertiary municipal wastewater supllemented with CO2 for nutrient removal and biomass production. Ecological Engineering 5, 142-148.

Molina Grima, E., Acién Fernández, F., Chisti, Y., 1999. Photobioreactors: light regime, mass transfer, and scaleup. Journal of biotechnology 70, 231–247.

Monod, J., 1949. The growth of bacterial cultures. Annual Reviews in Microbiology 3, 371-394. Reichert, P., Borchardt, D., Henze, M., Rauch, W., Shanahan, P., Somlyódy, L., Vanrolleghem, P., 2001. River Water Quality Model no. 1 (RWQM1): II. Biochemical process equations. Water science and technology: a journal of the International Association on Water Pollution Research 43(5), 11–30.

Camacho Rubio F., Acién Fernández F.G., García Camacho F., Sánchez Pérez J.A., Molina Grima E., 1999. Prediction of dissolved oxygen and carbon dioxide concentration profiles in tubular photo-bioreactors for microalgal culture. Biotechnology and bioengineering 62, 71–86. Sah, L,. Rousseau, D., Hooijmans, C.M., Lens, P., 2011. 3D model for a secondary facultative pond. Ecological Modelling 222(9), 1592–1603.

Sah, L., Rousseau, D., Hooijmans, C.M., 2012. Numerical Modelling of Waste Stabilization Ponds: Where Do We Stand? Water, Air, & Soil Pollution 223(6), 3155-3171.

Satoh, A., Kurano, N., Miyachi, S., 2001. Inhibition of photosynthesis by intracellular carbonic anhydrase in microalgae under excess concentrations of CO(2). Photosynthesis research 68(3), 215–24.

Wu, X., Merchuk, J., 2001. A model integrating fluid dynamics in photosynthesis and photoinhibition processes. Chemical Engineering Science 56, 3527–3538.

Eilers, P.H.C., Peters, J.C.H., 1988. A model for the relationship between light intensity and the rate of photosynthesis in phytoplankton. Ecological Modeling 42, 199-215.

Crill, P.A., 1977. The photosynthesis-light curve: a simple analog model. J. Theor. Biol., 6: 506-516.

Béchet, Q., Shilton, A., Guieysse, B., 2013. Modeling the effects of light and temperature on algae growth: State of the art and critical assessment for productivity prediction during outdoor

cultivation. Biotechnology Advances 31, 1648-1663. Mata, T., Martins, A., Caetano, N., 2010. Microalgae for biodiesel production and other applications: A review. Renewable and Sustainable Energy Reviews 14, 217–232

Weissmand, J.C., Goebel, R.P., 1987. Design and Analysis of Microalgal Open Pond Systems for the Purpose of Producing Fuels. SERI/STR-231-2840.

## Figures used in the abstract

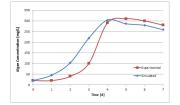


Figure 1: Fig. 1. Comparison between experimental and simulated curves.

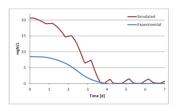


Figure 2: Fig.2. Comparison between simulated and experimental total nitrogen curve

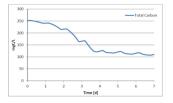


Figure 3: Fig.3. Simulated total carbon curve